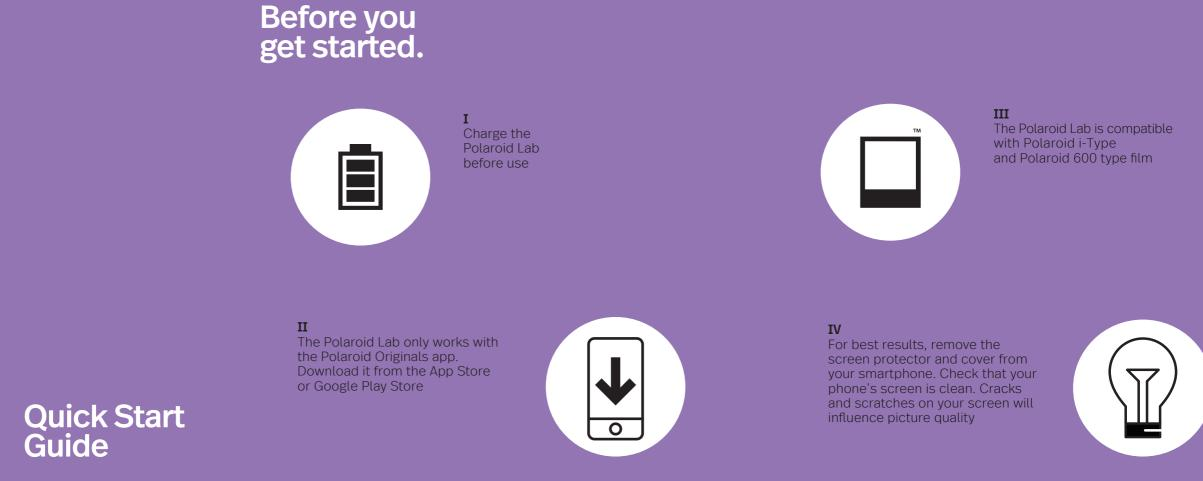
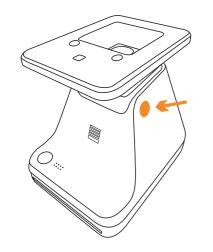
Polaroid Lab





Phone to Polaroid

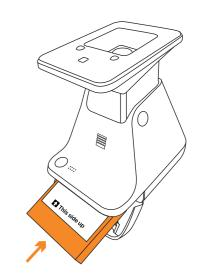


01 Remove the cover from the platform. **Turn the Polaroid Lab on by pressing the platform release button on the right side of the Lab.** The phone platform will automatically lift into ready position. Check that the rainbow LED is lit up.





02 Gently pull down on the film door to open it.



03 Insert the film pack with the darkside cover facing up. Use only Polaroid i-Type or Polaroid 600 type film.



04 **Close the film door.** The darkslide will eject automatically beneath the film shield. Lift the film shield and allow it to roll back up, then remove the darkslide.



07 The Polaroid Lab will detect your phone on the platform. The rainbow LED will slowly blink three times and then stay on. If the rainbow LED blinks rapidly, realign your phone. Once the blinking stops, press the red shutter button on the front of the Polaroid Lab.





05 Open the Polaroid Originals app and tap on the 'Polaroid Lab' option. Follow the instructions on the app to select the picture that you would like to use.



08 Your photo will eject beneath the film shield. After five seconds, lift the film shield, allow it to retract into the Polaroid Lab and then gently remove your photo.

Have a question
you need
answered?USA/Canada
usa@polaroidoriginals.com
+1-212-219-3254

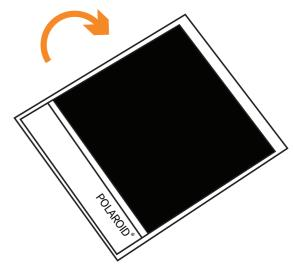
Contact our Customer Support Team

m service@polaroidoriginals.com 00800 5770 1500

EU/Rest of World

or visit polaroidoriginals.com/help

06 Place your phone on the Polaroid Lab platform with the screen facing down. Ensure that your phone is aligned lengthways and the top of your phone is facing the top of the platform. Remove any screen protector or phone cover, as this can impair final results.



09 Don't shake or bend the photo! Shield it from light (in a pocket, or face down on a flat surface) until the image begins to emerge - black & white photos take 5-10 minutes, while color pictures take 10-15 minutes.

Polaroid, Polaroid Classic Border Logo, Polaroid Originals & Design and Phone to Polaroid are trademarks of PLR IP Holdings, LLC, used under license. PLR IP Holdings, LLC, does not manufacture this product or provide any manufacturer's warranty or support.

Download on the App Store

Apple and the Apple logo are trademarks of Apple Inc., registered in the U.S. and other countries. App Store is a service mark of Apple Inc.

Google Play and the Google Play logo are trademarks of Google LLC.



©2019 All rights reserved.



Light sensor Platform release / ON button Shutter button Rainbow LED Rainbow LED Film counter LEDS Film door Film door Touch points Film Shield Battery level LEDS Micro-USB slot

